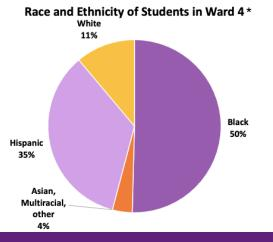


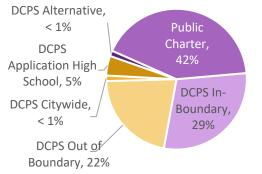


# Public School Enrollment At-a-Glance

By Grade Level*	Ward 4	All DC	% of All DC
РКЗ-5	9,231	52,853	17.5%
6-8	2,741	14,517	18.8%
9-12	2,509	15,060	16.6%
By Student Group*	% of War	d 4**	% of All DC**
At-Risk	33%		47%
SPED	12%	6	14%
ELL	26%	6	10%



### Share of Public School Enrollment in Ward 4\*\*\*

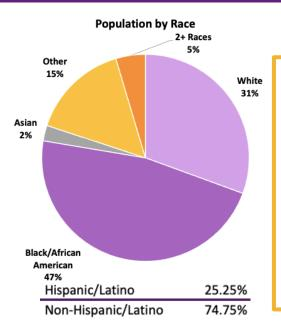


	Public Charter	DCPS	Total
Number of Schools	20	18	38

\*Information refers to students who **attend schools** in Ward 4 \*\*2016-2017 data, latest available

\*\*\*Information refers to students who live in Ward 4

## Ward 4 Demographics



4.53%

Of Families with Children Live Below Poverty (Compared to the 9.99% DC Average)

## 8.80%

#### Unemployment Rate (Compared to the 7.5% DC Average)

Median Household Income by Race and Ethnicity in Ward 4

White	\$165,153
Black/African American	\$68,024
Asian	\$121,786
Other	\$61,662
2+ Races	\$105,625
Hispanic/Latino	\$71,738
Non-Hispanic/Latino	\$99,797

#### \$93,803

Ward 4 Median Household Income \$90,695

All DC Median Household Income

\*Median household income is the combined gross income (or total pay before taxes or deductions) for all people living in one household over 15 years of age.